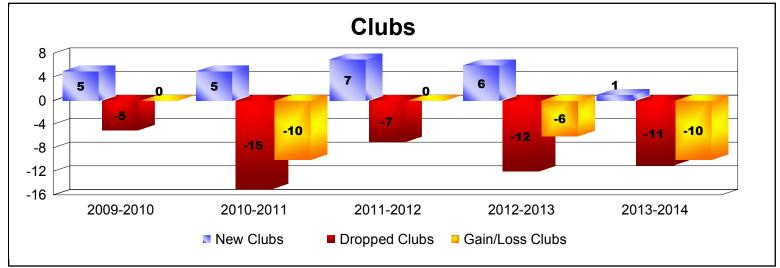
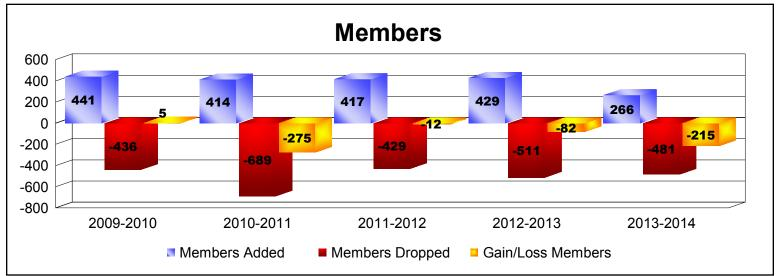
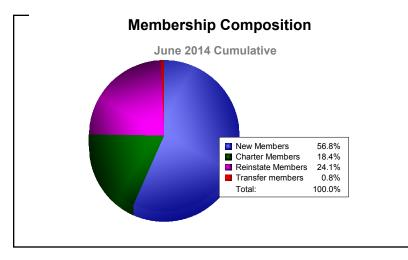
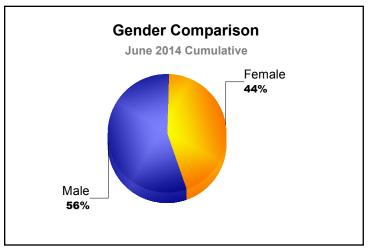
District 301A2 As of June 2014 Cumulative

Year	New Clubs	Dropped Clubs	Gain/ Loss Clubs	New Members	Charter Members	Reinstate Members	Transfer Members	Total Member Added	Total Members Dropped	Gain/ Loss Members
2009-2010	5	-5	0	265	130	41	5	441	-436	5
2010-2011	5	-15	-10	226	110	77	1	414	-689	-275
2011-2012	7	-7	0	180	158	79	0	417	-429	-12
2012-2013	6	-12	-6	257	124	47	1	429	-511	-82
2013-2014	1	-11	-10	151	49	64	2	266	-481	-215
Average	5	-10	-5	216	114	62	2	393	-509	-116









MBR0065 Page 1 of 1 9/2/2014 12:30:12PM